

Results from a poll on giving and generosity

In an online poll, we asked 500 people to think about the average household in their neighborhood and tell us: "What percent of their total income do you think they should give to charity this year?" Here's what we learned.

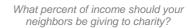
6.1%

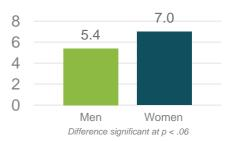
On average, people think their neighbors should be giving **6.1% of their income to charity**



59% of people we surveyed think their neighbors should be giving **5% or more** of their income to charity this year

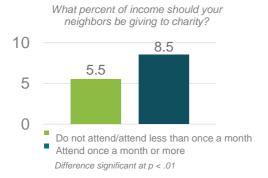
Compared to their male counterparts, women responded with a benchmark that was 30% higher







Those who **gave \$100** or more to charity last year cited a benchmark that was **44%** higher



The *largest difference in opinion* was driven by regular attendance of religious services. Those who attend once a month or more reported a **55% higher benchmark**

On average, people in the US actually give about 3% of their income to charity*

Methodology: ideas 42 conducted an online poll in July 2016. We asked, "Think about the average household in your neighborhood. What percent of their total income do you think they should give to charity this year?" We received 526 responses, of which 11 were incomplete and not included in the analysis above.